## ENYCASE - THE CABLE JUNCTION BOX FOR PRO'S

hensel-electric.de

## HENSEL

# SMALLER IS SOMETIMES BIG ENOUGH



DK 0200

DK 0100

# THE NEW ENYCASE DK 0100

The compact entry into the HENSEL world. With all the advantages of the HENSEL Junction Boxes.



hensel-electric.de

### The right box for every application

In dry, damp, wet or even fire-prone areas – Cable junction boxes from HENSEL distribute electricity for all areas of application always safe and reliable.



DK Series: IP 66 for harsh enviromental conditions, with and without terminals, elastic membranes or metric knockouts

10\_27



WP Series: IP 66 / IP 68 / IP 69 submersion up to 20 meters, 168 hours waterproof, encapsulating for extreme applications with terminals, metric knockouts





DE Series: IP 55 for normal environment and protected outdoor, with or without terminals, elastic membranes



RK Series: IP 66 with terminal blocks, elastic membranes

28\_29



KX Series: IP 66 for use in potentially explosive atmospheres suitable for Ex zone 2 and 22, with terminals

46\_53



for cable trunking and conduit installation, cable entry via removable grommets

64\_65



KF Series: IP 66 / IP 67 / IP 69 weatherproof, for unprotected outdoor installation, with and without terminals, metric knockouts

30\_39



FK Series: IP 66 E30/E60/E90 intrinsic fire resistance PH120 insulation integrity with terminals

54\_61

## MORE THAN 90 YEARS OF EXPERIENCE -YOUR ELECTRICAL ENERGY POWERS US

Electrical energy flows everywhere. It provides light, heat and movement. As a family-owned company operating worldwide, we guarantee the safe distribution of electrical energy in industry, commerce and infrastructure.

With over 1,000 employees, 640 of them in Germany, 14 subsidiaries in Germany and abroad, we have been operating successfully in the market for over 90 years. We work enthusiastically to take our products and services to the next level. Solutions for photovoltaics and e-mobility are becoming increasingly important. In this way, we are making an active contribution to the energy transition and working towards a safer electric future.



Please scan the QR code or see our website www.hensel-electric.de for more detailed information.






### HEŅSEL

### International presence

HENSEL guarantees local support and a high degreeof availability thanks to its 4 locations in Germany,10 locations own by HENSEL and 60 international partners.



## Variable cable entry - tight through and through



Cable entry via integrated elastic sealing diaphragms









Removable sealing diaphragms or extension ring for cable gland connections

Multi-stage diaphragms for screwed cable glands in different sizes


Cable entry through the bottom.

### HEŅSEL

## Modern terminal technology – innovative and flexible



Secured against self-loosening, also for flexible conductors without a ferrule



Two terminal strips possible, different terminal positions

Raised terminals with more space for wiring.

Various conductor cross-sections and types possible. All terminals with 2 terminal points per pin


## Flexible fastening – equipped for every requirement



External brackets for fastening are always included

Internal fastening option






Pole mounting

Fastening for the back



### HEŅSEL

### Detailed product information – designed with daily work in mind



Retaining strap secures the lid against falling down









Quick to close with a quarter turn, easily recognisable locking position


Sealable without accessories

Optionally without knockouts for individually drilled cable entries

Burning behaviour: Glow wiretest in accordance with IEC 60695-2-11: up to 960 °C, flame retardant, self-extinguishing


## **DK SERIES** FOR NORMAL ENVIRONMENT AND PROTECTED OUTDOOR

with copper conductors terminal, from 0.14 mm<sup>2</sup> - 70 mm<sup>2</sup> Cable entry via elastic membranes or metric knockouts



#### DK SERIES — FOR NORMAL ENVIRONMENT AND PROTECTED OUTDOOR WITH COPPER CONDUCTORS TERMINAL, FROM 2.5 mm<sup>2</sup> - 240 mm<sup>2</sup>

### HEŅSEL







#### **System properties**

- + VDE tested
- + With elastic membrane, which can be removed for cable entry via cable glands (to 16 mm<sup>2</sup>)
- + Multi-level knockouts for cable glands in different sizes
- + Cable entry through the bottom of the box via integrated elastic membrane
- + Closes quickly by a quarter turn locked position well visible (open locked)
- + Lid fasteners sealable withoutaccessories
- + Different terminal positions and fastening options
- + Material: polypropylene or polycarbonate

- + Burning behaviour: glow wire test in accordance with IEC 60695-2-11: 750 °C, flame-retardant, self-extinguishing
- + Colour: grey, RAL 7035



Please scan the QR code or see our website hensel-electric.de to get detailed information.

#### DK SERIES - FOR NORMAL ENVIRONMENT AND PROTECTED OUTDOOR DK WITH JUNCTION TERMINAL, 2.5 mm<sup>2</sup> UP TO 240 mm<sup>2</sup>

DK 0202 G	<ul> <li>+ with copper branch terminal</li> <li>+ 2.5 mm<sup>2</sup></li> <li>+ 5-pole terminal with 2 clamping units per pole, screw connection</li> <li>+ with elastic membranes, which can be removed for cable entry via cable glands</li> <li>+ dimensions H x W x D: 93 x 93 x 62 mm</li> </ul>
DK 0402 G	<ul> <li>with copper branch terminal</li> <li>4 mm<sup>2</sup></li> <li>5-pole terminal with 2 clamping units per pole, screw connection</li> <li>with elastic membranes, which can be removed for cable entry via cable glands</li> <li>dimensions H x W x D: 104 x 104 x 70 mm</li> </ul>
DK 0404 G	<ul> <li>with copper branch terminal</li> <li>4 mm<sup>2</sup></li> <li>5-pole terminal with 2 clamping units per pole, screw connection</li> <li>with elastic membranes, which can be removed for cable entry via cable glands</li> <li>dimensions H x W x D: 104 x 104 x 70 mm</li> </ul>
DK 0604 G	<ul> <li>with copper branch terminal</li> <li>6 mm<sup>2</sup></li> <li>5-pole terminal with 2 clamping units per pole, screw connection</li> <li>with elastic membranes, which can be removed for cable entry via cable glands</li> <li>dimensions H x W x D: 130 x 130 x 77 mm</li> </ul>
DK 0606 G	<ul> <li>with copper branch terminal</li> <li>6 mm<sup>2</sup></li> <li>5-pole terminal with 2 clamping units per pole, screw connection</li> <li>with elastic membranes, which can be removed for cable entry via cable glands</li> <li>dimensions H x W x D: 130 x 130 x 77 mm</li> </ul>
DK 1006 G	<ul> <li>with copper branch terminal</li> <li>10 mm<sup>2</sup></li> <li>5-pole terminal with 2 clamping units per pole, screw connection</li> <li>with elastic membranes, which can be removed for cable entry via cable glands</li> <li>dimensions H x W x D: 130 x 180 x 77 mm</li> </ul>
DK 1010 G	<ul> <li>with copper branch terminal</li> <li>10 mm<sup>2</sup></li> <li>5-pole terminal with 2 clamping units per pole, screw connection</li> <li>with elastic membranes, which can be removed for cable entry via cable glands</li> <li>dimensions H x W x D: 130 x 180 x 77 mm</li> </ul>
DK 1610 G	<ul> <li>with copper branch terminal</li> <li>16 mm<sup>2</sup></li> <li>5-pole terminal with 2 clamping units per pole, screw connection</li> <li>with metric knockouts</li> <li>dimensions H x W x D: 155 x 210 x 92 mm</li> </ul>

## HEŃSEL

DK 1616 G	<ul> <li>with copper branch terminal</li> <li>16 mm<sup>2</sup></li> <li>5-pole terminal with 2 clamping units per pole, screw connection</li> <li>with metric knockouts</li> <li>dimensions H x W x D: 155 x 210 x 92 mm</li> </ul>	
DK 2525 G	<ul> <li>+ with copper branch terminal</li> <li>+ 25 mm<sup>2</sup></li> <li>+ 5-pole terminal with 2 clamping units per pole, screw connection</li> <li>+ with metric knockouts</li> <li>+ dimensions H x W x D: 205 x 255 x 112 mm</li> </ul>	
DK 3535 G	<ul> <li>with copper branch terminal</li> <li>35 mm<sup>2</sup></li> <li>5-pole terminal with 2 clamping units per pole, screw connection</li> <li>with metric knockouts</li> <li>dimensions H x W x D: 225 x 295 x 122 mm</li> </ul>	
DK 5054 G	<ul> <li>+ with copper branch terminal</li> <li>+ 50 mm<sup>2</sup></li> <li>+ 4-pole terminal with 2 clamping units per pole, screw connection</li> <li>+ with metric knockouts</li> <li>+ dimensions H x W x D: 255 x 355 x 122 mm</li> </ul>	
DK 5055 G	<ul> <li>+ with copper branch terminal</li> <li>+ 50 mm<sup>2</sup></li> <li>+ 5-pole terminal with 2 clamping units per pole, screw connection</li> <li>+ with metric knockouts</li> <li>+ dimensions H x W x D: 255 x 355 x 122 mm</li> </ul>	
K 7055	<ul> <li>with copper branch terminal</li> <li>70 mm<sup>2</sup></li> <li>5-pole terminal with 2 clamping units per pole, screw connection</li> <li>with metric knockouts</li> <li>dimensions H x W x D: 450 x 300 x 170 mm</li> </ul>	85
K 7004	<ul> <li>+ with copper branch terminal</li> <li>+ 70 mm<sup>2</sup></li> <li>+ 4-pole terminal with 4 clamping units per pole, Screw connection</li> <li>+ with metric knockouts</li> <li>+ dimensions H x W x D: 450 x 300 x 170 mm</li> </ul>	

#### DK SERIES - FOR NORMAL ENVIRONMENT AND PROTECTED OUTDOOR DK WITH JUNCTION TERMINAL, 2.5 mm<sup>2</sup> UP TO 240 mm<sup>2</sup>

K 7005	<ul> <li>with copper branch terminal</li> <li>70 mm<sup>2</sup></li> <li>5-pole terminal with 4 clamping units per pole, Screw connection</li> <li>with metric knockouts</li> <li>dimensions H x W x D: 450 x 300 x 170 mm</li> </ul>	
K 1204	<ul> <li>with branch terminals for copper and aluminium conductors</li> <li>120 mm<sup>2</sup></li> <li>4-pole terminal with 2 clamping units per pole, screw connection</li> <li>with metric knockouts</li> <li>dimensions H x W x D: 450 x 300 x 170 mm</li> </ul>	
K 1205	<ul> <li>with branch terminals for copper and aluminium conductors</li> <li>120 mm<sup>2</sup></li> <li>5-pole terminal with 2 clamping units per pole, screw connection</li> <li>with metric knockouts</li> <li>dimensions H x W x D: 450 x 300 x 170 mm</li> </ul>	
K 2404	<ul> <li>with branch terminals for copper and aluminium conductors</li> <li>240 mm<sup>2</sup></li> <li>4-pole terminal with 2 clamping units per pole, screw connection</li> <li>with metric knockouts</li> <li>dimensions H x W x D: 600 x 300 x 170 mm</li> </ul>	
K 2405	<ul> <li>with branch terminals for copper and aluminium conductors</li> <li>240 mm<sup>2</sup></li> <li>5-pole terminal with 2 clamping units per pole, screw connection</li> <li>with metric knockouts</li> <li>dimensions H x W x D: 600 x 300 x 170 mm</li> </ul>	

#### **DK SERIES** - FOR NORMAL ENVIRONMENT AND PROTECTED OUTDOOR DK WITHOUT TERMINALS, DK WITHOUT TERMINALS

DK 0100 G	<ul> <li>without terminals</li> <li>2.5 mm<sup>2</sup></li> <li>with elastic membranes, which can be removed for cable entry via cable glands</li> <li>dimensions H x W x D: 84 x 84 x 55 mm</li> </ul>
DK 0200 G	<ul> <li>+ without terminals</li> <li>+ 2.5 mm<sup>2</sup></li> <li>+ with elastic membranes, which can be removed for cable entry via cable glands</li> <li>+ dimensions H x W x D: 93 x 93 x 62 mm</li> </ul>
DK 0400 G	<ul> <li>+ without terminals</li> <li>+ 4 mm<sup>2</sup></li> <li>+ with elastic membranes, which can be removed for cable entry via cable glands</li> <li>+ dimensions H x W x D: 104 x 104 x 70 mm</li> </ul>
DK 0600 G	<ul> <li>+ without terminals</li> <li>+ 6 mm<sup>2</sup></li> <li>+ with elastic membranes, which can be removed for cable entry via cable glands</li> <li>+ dimensions H x W x D: 130 x 130 x 77 mm</li> </ul>
DK 1000 G	<ul> <li>without terminals</li> <li>10 mm<sup>2</sup></li> <li>with elastic membranes, which can be removed for cable entry via cable glands</li> <li>dimensions H x W x D: 130 x 180 x 77 mm</li> </ul>
DK 1600 G	<ul> <li>without terminals</li> <li>16 mm<sup>2</sup></li> <li>with metric knockouts</li> <li>dimensions H x W x D: 155 x 210 x 92 mm</li> </ul>
DK 2500 G	<ul> <li>without terminals</li> <li>25 mm<sup>2</sup></li> <li>with metric knockouts</li> <li>dimensions H x W x D: 205 x 255 x 112 mm</li> </ul>
DK 3500 G	<ul> <li>without terminals</li> <li>35 mm<sup>2</sup></li> <li>with metric knockouts</li> <li>dimensions H x W x D: 225 x 295 x 122 mm</li> </ul>
DK 5000 G	<ul> <li>without terminals</li> <li>50 mm<sup>2</sup></li> <li>with metric knockouts</li> <li>dimensions H x W x D: 255 x 355 x 122 mm</li> </ul>

HEŅSEL

#### DK SERIES - FOR NORMAL ENVIRONMENT AND PROTECTED OUTDOOR DK BLACK SERIES, WITH TERMINALS

DK 0202 B	<ul> <li>+ with copper branch terminal</li> <li>2.5 mm<sup>2</sup></li> <li>- 5-pole terminal with 2 clamping units per pole, screw connection</li> <li>+ with elastic membranes, which can be removed for cable entry via cable glands</li> <li>+ dimensions H x W x D: 93 x 93 x 62 mm</li> </ul>
DK 0404 B	<ul> <li>+ with copper branch terminal</li> <li>+ 4 mm<sup>2</sup></li> <li>+ 5-pole terminal with 2 clamping units per pole, screw connection</li> <li>+ with elastic membranes, which can be removed for cable entry via cable glands</li> <li>+ dimensions H x W x D: 104 x 104 x 70 mm</li> </ul>
DK 0606 B	<ul> <li>+ with copper branch terminal</li> <li>+ 6 mm<sup>2</sup></li> <li>+ 5-pole terminal with 2 clamping units per pole, screw connection</li> <li>+ with elastic membranes, which can be removed for cable entry via cable glands</li> <li>+ dimensions H x W x D: 130 x 130 x 77 mm</li> </ul>
DK 1010 B	<ul> <li>with copper branch terminal</li> <li>10 mm<sup>2</sup></li> <li>5-pole terminal with 2 clamping units per pole, screw connection</li> <li>with elastic membranes, which can be removed for cable entry via cable glands</li> <li>dimensions H x W x D: 130 x 180 x 77 mm</li> </ul>

#### DK SERIES - FOR NORMAL ENVIRONMENT AND PROTECTED OUTDOOR DK BLACK SERIES, WITHOUT TERMINALS


DK 0100 B	<ul> <li>+ without terminals</li> <li>+ 2.5 mm<sup>2</sup></li> <li>+ with elastic membranes, which can be removed for cable entry via cable glands</li> <li>+ dimensions H x W x D: 84 x 84 x 55 mm</li> </ul>
DK 0200 B	<ul> <li>+ without terminals</li> <li>+ 2.5 mm<sup>2</sup></li> <li>+ with elastic membranes, which can be removed for cable entry via cable glands</li> <li>+ dimensions H x W x D: 93 x 93 x 62 mm</li> </ul>
DK 0400 B	<ul> <li>without terminals</li> <li>4 mm<sup>2</sup></li> <li>with elastic membranes, which can be removed for cable entry via cable glands</li> <li>dimensions H x W x D: 104 x 104 x 70 mm</li> </ul>
DK 0600 B	<ul> <li>without terminals</li> <li>6 mm<sup>2</sup></li> <li>with elastic membranes, which can be removed for cable entry via cable glands</li> <li>dimensions H x W x D: 130 x 130 x 77 mm</li> </ul>
DK 1000 B	<ul> <li>without terminals</li> <li>10 mm<sup>2</sup></li> <li>with elastic membranes, which can be removed for cable entry via cable glands</li> <li>dimensions H x W x D: 130 x 180 x 77 mm</li> </ul>

HEŅSEL

## **DK SERIES** FOR NORMAL ENVIRONMENT AND PROTECTED OUTDOOR

## with terminals for aluminum and copper conductors











### System properties

- + Separate clamping units for aluminum and copper conductors
- + Material: polypropylene or polycarbonate
- Burning behaviour: Glow wire test in accordance with IEC 60695-2-11: 750 °C / 960 °C, flame-retardant, self-extinguishing
- + Colour: grey, RAL 7035



Please scan the QR code or see our website hensel-electric.de to get detailed information.

#### DK SERIES - FOR NORMAL ENVIRONMENT AND PROTECTED OUTDOOR DK-CABLE JUNCTION BOX WITH TERMINALS, FOR ALUMINIUM (ALU) AND COPPER (CU) CONDUCTORS

DK 2516 A	<ul> <li>with terminal blocks for copper and aluminium conductors</li> <li>25 mm<sup>2</sup></li> <li>5-pole terminal with 2 clamping units per pole, screw connection</li> <li>with metric knockouts</li> <li>dimensions H x W x D: 205 x 255 x 112 mm</li> </ul>	
KF 3550 A	<ul> <li>with terminal blocks for copper and aluminium conductors</li> <li>35 mm<sup>2</sup></li> <li>5-pole terminal with 2 clamping units per pole, screw connection</li> <li>with metric knockouts</li> <li>dimensions H x W x D: 225 x 295 x 122 mm</li> </ul>	
KF 5050 A	<ul> <li>with terminal blocks for copper and aluminium conductors</li> <li>50 mm<sup>2</sup></li> <li>3-pole terminal with 2 clamping units per pole, Screw connection</li> <li>with metric knockouts</li> <li>dimensions H x W x D: 255 x 355 x 122 mm</li> </ul>	
K 7051	<ul> <li>with terminal blocks for copper and aluminium conductors</li> <li>50 mm<sup>2</sup></li> <li>5-pole terminal with 4 clamping units per pole, Screw connection</li> <li>with metric knockouts</li> <li>dimensions H x W x D: 450 x 300 x 170 mm</li> </ul>	
K 7042	<ul> <li>with branch terminals for copper and aluminium conductors</li> <li>95 mm<sup>2</sup></li> <li>4-pole terminal with 2 clamping units per pole, screw connection</li> <li>with metric knockouts</li> <li>dimensions H x W x D: 450 x 300 x 170 mm</li> </ul>	65
K 7052	<ul> <li>with branch terminals for copper and aluminium conductors</li> <li>95 mm<sup>2</sup></li> <li>5-pole terminal with 2 clamping units per pole, screw connection</li> <li>with metric knockouts</li> <li>dimensions H x W x D: 450 x 300 x 170 mm</li> </ul>	25
K 9951	<ul> <li>with terminal blocks for copper and aluminium conductors</li> <li>95 mm<sup>2</sup></li> <li>1-pole terminal with 4 clamping units per pole, Screw connection</li> <li>with metric knockouts</li> <li>dimensions H x W x D: 450 x 300 x 170 mm</li> </ul>	B

HEŅSEL

#### DK SERIES - FOR NORMAL ENVIRONMENT AND PROTECTED OUTDOOR DK-CABLE JUNCTION BOX WITH TERMINALS, FOR ALUMINIUM (ALU) AND COPPER (CU) CONDUCTORS

K 1204	<ul> <li>with branch terminals for copper and aluminium conductors</li> <li>120 mm<sup>2</sup></li> <li>4-pole terminal with 2 clamping units per pole, screw connection</li> <li>with metric knockouts</li> <li>dimensions H x W x D: 450 x 300 x 170 mm</li> </ul>	P5
K 1205	<ul> <li>with branch terminals for copper and aluminium conductors</li> <li>120 mm<sup>2</sup></li> <li>5-pole terminal with 2 clamping units per pole, screw connection</li> <li>with metric knockouts</li> <li>dimensions H x W x D: 450 x 300 x 170 mm</li> </ul>	
K 2404	<ul> <li>with branch terminals for copper and aluminium conductors</li> <li>240 mm<sup>2</sup></li> <li>4-pole terminal with 2 clamping units per pole, screw connection</li> <li>with metric knockouts</li> <li>dimensions H x W x D: 600 x 300 x 170 mm</li> </ul>	
K 2405	<ul> <li>with branch terminals for copper and aluminium conductors</li> <li>240 mm<sup>2</sup></li> <li>5-pole terminal with 2 clamping units per pole, screw connection</li> <li>with metric knockouts</li> <li>dimensions H x W x D: 600 x 300 x 170 mm</li> </ul>	E f
K 2401	<ul> <li>+ with terminal blocks for copper and aluminium conductors</li> <li>+ 240 mm<sup>2</sup></li> <li>+ 5-pole terminal with 4 clamping units per pole, Screw connection</li> <li>+ with metric knockouts</li> <li>+ dimensions H x W x D: 600 x 300 x 170 mm</li> </ul>	

## **DK SERIES** FOR PROTECTED INSTALLATION

with main line branch terminal for copper conductors, sealable Cable entry via metric knockouts







Please scan the QR code or see our website hensel-electric.de to get detailed information.



#### System properties

- + 5-polige Hauptleitungsabzweigklemme (HLAK) mit 4 Leiteranschlüssen pro Pol.
   Mit 2 Schrauben pro Klemmstelle für einen sicheren Kontaktdruck
- + Multi-level knockouts for cable glands in different sizes
- + Cable entry through the bottom of the box via integrated elastic membrane
- + Closes quickly by a quarter turn locked position well visible (open - locked)
- + lid fasteners sealable without accessories
- + Material: polycarbonate
- Burning behaviour: glow wire test in accordance with IEC 60695-2-11: 750 °C, flame-retardant, self-extinguishing
- + Colour: grey, RAL 7035

#### **DK SERIES** - FOR NORMAL ENVIRONMENT AND PROTECTED OUTDOOR DK WITH MAIN LINE BRANCH TERMINALS, FOR COPPER CONDUCTORS

DK 2524 S	<ul> <li>+ with main line branch terminal</li> <li>+ 25 mm<sup>2</sup></li> <li>+ 4-pole terminal with 5 clamping units per pole, Screw connection</li> <li>+ with metric knockouts</li> <li>+ dimensions H x W x D: 205 x 255 x 112 mm</li> </ul>	
DK 3525 S	<ul> <li>with main line branch terminal</li> <li>35 mm<sup>2</sup></li> <li>5-pole terminal with 5 clamping units per pole, Screw connection</li> <li>with metric knockouts</li> <li>dimensions H x W x D: 225 x 295 x 122 mm</li> </ul>	
DK 3534 S	<ul> <li>with main line branch terminal</li> <li>35 mm<sup>2</sup></li> <li>2-pole terminal with 5 clamping units per pole, Screw connection</li> <li>with metric knockouts</li> <li>dimensions H x W x D: 225 x 295 x 122 mm</li> </ul>	
DK 5035 S	<ul> <li>+ with main line branch terminal</li> <li>+ 50 mm<sup>2</sup></li> <li>+ 5-pole terminal with 5 clamping units per pole, Screw connection</li> <li>+ with metric knockouts</li> <li>+ dimensions H x W x D: 255 x 355 x 122 mm</li> </ul>	

#### HEŃSEL

## **DK SERIES** FOR PROTECTED INSTALLATION

for safety lighting circuits, for equipotential bonding conductors Cable entry via integrated elastic membranes or metric knockouts







#### **System properties**

- + VDE tested
- + Cable junction box with red lid for safety lighting circuits
- + With elastic membrane, which can be removed for cable entry via cable glands
- + Multi-level knockouts for cable glands in different sizes
- + Cable entry through the bottom of the box via integrated elastic membrane
- + Closes quickly by a quarter turn locked position well visible (open locked)
- + High-position terminals with more space for wiring
- + Every pole allows the connection of various conductor cross sections and conductor types

- + Terminals prevent damage of conductors, also with flexible conductors without ferrule
- + Different terminal positions and fastening options
- + Material: polypropylene or polystyrene
- + Burning behaviour: glow wire test in accordance with IEC 60695-2-11: 750 °C, flame-retardant, self-extinguishing
- + Colour: grey RAL 7035, with red lid RAL 3000

#### DK SERIES - FOR NORMAL ENVIRONMENT AND PROTECTED OUTDOOR DK WITH RED LID, FOR SAFETY LIGHTING CIRCUITS, FOR EQUIPOTENTIAL BONDING CONDUCTORS

	DK 0202 R	+ with copper branch terminal + 2.5 mm <sup>2</sup>
Constanting of the second		+ 5-pole terminal with 2 clamping units per pole, screw connection
···· ·		+ with elastic membranes, which can be removed for cable entry via cable glands
		+ dimensions H x W x D: 93 x 93 x 62 mm
	DK 0402 R	+ with copper branch terminal
Providence of		+ 4 mm <sup>2</sup>
- Buren		<ul> <li>+ 5-pole terminal with 2 clamping units per pole, screw connection</li> <li>+ with elastic membranes, which can be removed for cable entry via cable glands</li> </ul>
2 - 2		<ul> <li>dimensions H x W x D: 104 x 104 x 70 mm</li> </ul>
	DK 0404 R	+ with copper branch terminal
		+ 4 mm <sup>2</sup>
Concertainty -		+ 5-pole terminal with 2 clamping units per pole, screw connection
and a second second		+ with elastic membranes, which can be removed for cable entry via cable glands
		+ dimensions H x W x D: 104 x 104 x 70 mm
	DK 0604 R	+ with copper branch terminal
Contraction of the local division of the loc		<ul> <li>+ 6 mm<sup>2</sup></li> <li>+ 5-pole terminal with 2 clamping units per pole, screw connection</li> </ul>
		<ul> <li>with elastic membranes, which can be removed for cable entry via cable glands</li> </ul>
		+ dimensions H x W x D: 130 x 130 x 77 mm
	DK 0200 R	+ without terminals
and the second second		+ 2.5 mm <sup>2</sup>
N O GI		+ with elastic membranes, which can be removed for cable entry via cable glands
the state		+ dimensions H x W x D: 93 x 93 x 62 mm
	DK 0400 R	+ without terminals
		+ 4 mm <sup>2</sup>
0 g		+ with elastic membranes, which can be removed for cable entry via cable glands
and a second		+ dimensions H x W x D: 104 x 104 x 70 mm
	DK 0600 R	+ without terminals
		+ 6 mm <sup>2</sup>
i e e		+ with elastic membranes, which can be removed for cable entry via cable glands
		+ dimensions H x W x D: 130 x 130 x 77 mm

#### HEŃSEL

## **DK SERIES** FOR PROTECTED INSTALLATION

### with terminals in plug-in technology











#### **System properties**

- + Closes quickly by a quarter turn locked position well visible (open locked)
- + Verschiedene Leiterquerschnitte und Leiterarten in Stecktechnik
- + Material: polypropylene
- + Burning behaviour: glow wire test in accordance with IEC 60695-2-11: 750 °C, flame-retardant, self-extinguishing
- + Colour: grey RAL 7035 or black RAL 9011



Please scan the QR code or see our website hensel-electric.de to get detailed information.

DK 0102 W	<ul> <li>+ 2.5 mm<sup>2</sup></li> <li>+ with 5x 221-413 connecting terminal</li> <li>+ with elastic membranes, which can be removed for cable entry via cable glands</li> <li>+ dimensions H x W x D: 84 x 84 x 55 mm</li> </ul>
DK 0102 X	<ul> <li>+ 2.5 mm<sup>2</sup></li> <li>+ with 5x 221-413 connecting terminal</li> <li>+ with elastic membranes, which can be removed for cable entry via cable glands</li> <li>+ dimensions H x W x D: 84 x 84 x 55 mm</li> </ul>
DK 0404 W	<ul> <li>4 mm<sup>2</sup></li> <li>with 5x 221-413 connecting terminal</li> <li>with elastic membranes, which can be removed for cable entry via cable glands</li> <li>dimensions H x W x D: 104 x 104 x 70 mm</li> </ul>
DK 0606 W	<ul> <li>6 mm<sup>2</sup></li> <li>with 5x 221-613 connecting terminal</li> <li>5-pole terminal with 3 clamping units per pole, Plug-in terminal connection with lever</li> <li>with elastic membranes, which can be removed for cable entry via cable glands</li> <li>dimensions H x W x D: 130 x 130 x 77 mm</li> </ul>
DK 0202 P	<ul> <li>with push-in branch terminal</li> <li>2.5 mm<sup>2</sup></li> <li>5-pole terminal with 4 clamping units per pole, plug-in terminal connection</li> <li>with elastic membranes, which can be removed for cable entry via cable glands</li> <li>dimensions H x W x D: 93 x 93 x 62 mm</li> </ul>
DK 0402 P	<ul> <li>with push-in branch terminal</li> <li>4 mm<sup>2</sup></li> <li>5-pole terminal with 4 clamping units per pole, plug-in terminal connection</li> <li>with elastic membranes, which can be removed for cable entry via cable glands</li> <li>dimensions H x W x D: 104 x 104 x 70 mm</li> </ul>
DK 1610 P	<ul> <li>with 10x terminal block PTI 6</li> <li>16 mm<sup>2</sup></li> <li>5-pole terminal with 4 clamping units per pole, plug-in terminal connection</li> <li>with metric knockouts</li> <li>dimensions H x W x D: 155 x 210 x 92 mm</li> </ul>
DK 2516 P	<ul> <li>with 10x terminal block PTI 16/S</li> <li>25 mm<sup>2</sup></li> <li>5-pole terminal with 4 clamping units per pole, plug-in terminal connection</li> <li>with metric knockouts</li> <li>dimensions H x W x D: 205 x 255 x 112 mm</li> </ul>

## HEŃSEL

	DK 3525 P	+ with 10x terminal block PT 16 N	IP
		+ 35 mm <sup>2</sup>	
		+ 5-pole terminal with 4 clamping units per pole, plug-in terminal connection	
-Int-		+ with metric knockouts	
		+ dimensions H x W x D: 225 x 295 x 122 mm	
	KF 0402 P	+ with push-in branch terminal	1P 66/67
· ·	111 04021	$+ 4 \text{ mm}^2$	
Min bal		+ 5-pole terminal with 4 clamping units per pole, plug-in terminal connection	
		+ with metric knockouts	
R. R.		+ dimensions H x W x D: 104 x 104 x 70 mm	

## **RK SERIES** FOR PROTECTED INSTALLATION

with terminal blocks Cable entry via elastic membranes





#### System properties

- + Up to 24 terminal blocks prevent damage of conductors, also with flexible conductors without ferrule
- + With elastic membrane, which can be removed for cable entry via cable glands
- + Multi-level knockouts for cable glands in different sizes
- + Closes quickly by a quarter turn locked position well visible (open locked)r
- + Lid fasteners sealable without accessories
- + Material: polypropylene
- Burning behaviour: glow wire test in accordance with IEC 60695-2-11: 750 °C, flame-retardant, self-extinguishing
- + Colour: grey, RAL 7035



Please scan the QR code or see our website hensel-electric.de to get detailed information.

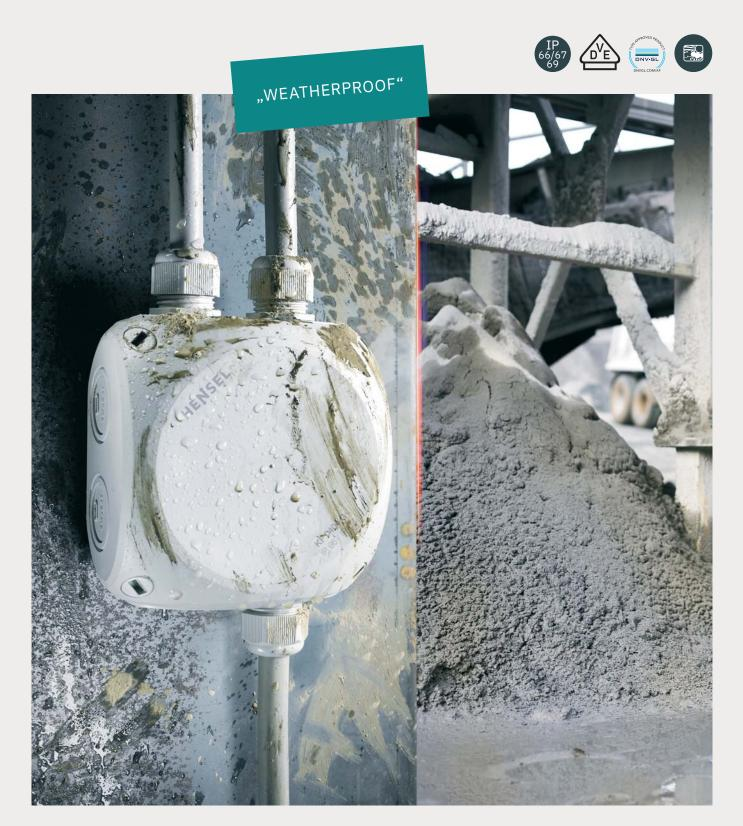
#### **ENYCASE** - CABLE JUNCTION BOXES RK SERIES, WITH TERMINAL BLOCKS

## HEŅSEL

RK 0203 T	<ul> <li>with 3x terminal block WKM 2,5 / 15</li> <li>2.5 mm<sup>2</sup></li> <li>with elastic membranes, which can be removed for cable entry via cable glands</li> <li>dimensions H x W x D: 93 x 93 x 62 mm</li> </ul>	
RK 0205 T	<ul> <li>with 5x terminal block WKM 2,5 / 15</li> <li>2.5 mm<sup>2</sup></li> <li>1-pole terminal with 2 clamping units per pole, Screw connection</li> <li>with elastic membranes, which can be removed for cable entry via cable glands</li> <li>dimensions H x W x D: 93 x 93 x 62 mm</li> </ul>	P
RK 0207 T	<ul> <li>with 7x terminal block WKM 2,5 / 15</li> <li>2.5 mm<sup>2</sup></li> <li>1-pole terminal with 2 clamping units per pole, Screw connection</li> <li>with elastic membranes, which can be removed for cable entry via cable glands</li> <li>dimensions H x W x D: 93 x 93 x 62 mm</li> </ul>	
RK 0405 T	<ul> <li>+ with 5x terminal block WKM 4 / 15</li> <li>+ 4 mm<sup>2</sup></li> <li>+ with elastic membranes, which can be removed for cable entry via cable glands</li> <li>+ dimensions H x W x D: 104 x 104 x 70 mm</li> </ul>	
RK 0610 T	<ul> <li>with 10x terminal block WT 4</li> <li>6 mm<sup>2</sup></li> <li>with elastic membranes, which can be removed for cable entry via cable glands</li> <li>dimensions H x W x D: 130 x 130 x 77 mm</li> </ul>	
RK 0612 T	<ul> <li>+ with 12x terminal block WT 4</li> <li>+ 6 mm<sup>2</sup></li> <li>+ 1-pole terminal with 2 clamping units per pole, Screw connection</li> <li>+ with elastic membranes, which can be removed for cable entry via cable glands</li> <li>+ dimensions H x W x D: 130 x 130 x 77 mm</li> </ul>	
RK 0614 T	<ul> <li>+ with 14x terminal block WT 4</li> <li>+ 6 mm<sup>2</sup></li> <li>+ 1-pole terminal with 2 clamping units per pole, Screw connection</li> <li>+ with elastic membranes, which can be removed for cable entry via cable glands</li> <li>+ dimensions H x W x D: 130 x 130 x 77 mm</li> </ul>	
RK 1019 T	<ul> <li>+ with 19x terminal block WT 4</li> <li>+ 10 mm<sup>2</sup></li> <li>+ with elastic membranes, which can be removed for cable entry via cable glands</li> <li>+ dimensions H x W x D: 130 x 180 x 77 mm</li> </ul>	
RK 1024 T	<ul> <li>+ with 24x terminal block WT 4</li> <li>+ 10 mm<sup>2</sup></li> <li>+ 1-pole terminal with 2 clamping units per pole, Screw connection</li> <li>+ with elastic membranes, which can be removed for cable entry via cable glands</li> <li>+ dimensions H x W x D: 130 x 180 x 77 mm</li> </ul>	P

## **KF SERIES** "WEATHERPROOF", FOR OUTDOOR INSTALLATION

## Cable entry via metric knockouts



#### HEŃSEL



#### **System properties**

- + Weatherproof: UV-resistant, rainproof, temperature-resistant, impact-resistant, halogen-free and silicone-free
- + VDE tested, DNV GL certificate
- + Closes quickly by a quarter turn locked position well visible (open locked)
- + Degree of protection IP 66 / IP 67 / IP 69 with cable glands as accessory,for temporary submersion and direct blasting with high-pressure cleaner
- + Cable entry through the bottom of the box
- + High-position terminals (up to 10 mm<sup>2</sup>) with more space for wiring

- + Material: PC-GFS polycarbonate
- + Burning behaviour: Glow wire test in accordance with IEC 60695-2-11: 960 °C, flame-retardant, self-extinguishing
- + Colour: grey RAL 7035 or black RAL9011



Please scan the QR code or see our website hensel-electric.de to get detailed information.

#### **KF SERIES** - "WEATHERPROOF", FOR OUTDOOR INSTALLATION KF WITH JUNCTION TERMINAL

	KF 0202 G	<ul> <li>+ with copper branch terminal</li> <li>+ 2.5 mm<sup>2</sup></li> <li>+ 5-pole terminal with 2 clamping units per pole, screw connection</li> <li>+ with metric knockouts</li> <li>+ dimensions H x W x D: 93 x 93 x 62 mm</li> </ul>	
	KF 0402 G	<ul> <li>with copper branch terminal</li> <li>4 mm<sup>2</sup></li> <li>5-pole terminal with 2 clamping units per pole, screw connection</li> <li>with metric knockouts</li> <li>dimensions H x W x D: 104 x 104 x 70 mm</li> </ul>	🎲 🕲
A Constanting of the second se	KF 0404 G	<ul> <li>+ with copper branch terminal</li> <li>+ 4 mm<sup>2</sup></li> <li>+ 5-pole terminal with 2 clamping units per pole, screw connection</li> <li>+ with metric knockouts</li> <li>+ dimensions H x W x D: 104 x 104 x 70 mm</li> </ul>	🎲 😰 🔂 🚵 🥽
	KF 0604 G	<ul> <li>with copper branch terminal</li> <li>6 mm<sup>2</sup></li> <li>5-pole terminal with 2 clamping units per pole, screw connection</li> <li>with metric knockouts</li> <li>dimensions H x W x D: 130 x 130 x 77 mm</li> </ul>	
	KF 0606 G	<ul> <li>+ with copper branch terminal</li> <li>+ 6 mm<sup>2</sup></li> <li>+ 5-pole terminal with 2 clamping units per pole, screw connection</li> <li>+ with metric knockouts</li> <li>+ dimensions H x W x D: 130 x 130 x 77 mm</li> </ul>	
in the second se	KF 1006 G	<ul> <li>+ with copper branch terminal</li> <li>+ 10 mm<sup>2</sup></li> <li>+ 5-pole terminal with 2 clamping units per pole, screw connection</li> <li>+ with metric knockouts</li> <li>+ dimensions H x W x D: 130 x 180 x 77 mm</li> </ul>	
	KF 1010 G	<ul> <li>+ with copper branch terminal</li> <li>+ 10 mm<sup>2</sup></li> <li>+ 5-pole terminal with 2 clamping units per pole, screw connection</li> <li>+ with metric knockouts</li> <li>+ dimensions H x W x D: 130 x 180 x 77 mm</li> </ul>	
	KF 1610 G	<ul> <li>+ with copper branch terminal</li> <li>+ 16 mm<sup>2</sup></li> <li>+ 5-pole terminal with 2 clamping units per pole, screw connection</li> <li>+ with metric knockouts</li> <li>+ dimensions H x W x D: 155 x 210 x 92 mm</li> </ul>	

## HEŃSEL

KF 1616 G	<ul> <li>with copper branch terminal</li> <li>16 mm<sup>2</sup></li> <li>5-pole terminal with 2 clamping units per pole, screw connection</li> <li>with metric knockouts</li> <li>dimensions H x W x D: 155 x 210 x 92 mm</li> </ul>	
KF 2525 G	<ul> <li>with copper branch terminal</li> <li>25 mm<sup>2</sup></li> <li>5-pole terminal with 2 clamping units per pole, screw connection</li> <li>with metric knockouts</li> <li>dimensions H x W x D: 205 x 255 x 112 mm</li> </ul>	669 🚯 🔂 🏠 🥽
KF 3535 G	<ul> <li>with copper branch terminal</li> <li>35 mm<sup>2</sup></li> <li>5-pole terminal with 2 clamping units per pole, screw connection</li> <li>with metric knockouts</li> <li>dimensions H x W x D: 225 x 295 x 122 mm</li> </ul>	
KF 5050 G	<ul> <li>with copper branch terminal</li> <li>50 mm<sup>2</sup></li> <li>5-pole terminal with 2 clamping units per pole, screw connection</li> <li>with metric knockouts</li> <li>dimensions H x W x D: 255 x 355 x 122 mm</li> </ul>	
KF 0202 B	<ul> <li>+ with copper branch terminal</li> <li>+ 2.5 mm<sup>2</sup></li> <li>+ 5-pole terminal with 2 clamping units per pole, screw connection</li> <li>+ with metric knockouts</li> <li>+ dimensions H x W x D: 93 x 93 x 62 mm</li> </ul>	🍪 🚯 🔂 🧰 🥽
KF 0402 B	<ul> <li>+ with copper branch terminal</li> <li>+ 4 mm<sup>2</sup></li> <li>+ 5-pole terminal with 2 clamping units per pole, screw connection</li> <li>+ with metric knockouts</li> <li>+ dimensions H x W x D: 104 x 104 x 70 mm</li> </ul>	In the second se
KF 0404 B	<ul> <li>with copper branch terminal</li> <li>4 mm<sup>2</sup></li> <li>5-pole terminal with 2 clamping units per pole, screw connection</li> <li>with metric knockouts</li> <li>dimensions H x W x D: 104 x 104 x 70 mm</li> </ul>	
KF 0604 B	<ul> <li>with copper branch terminal</li> <li>6 mm<sup>2</sup></li> <li>5-pole terminal with 2 clamping units per pole, screw connection</li> <li>with metric knockouts</li> <li>dimensions H x W x D: 130 x 130 x 77 mm</li> </ul>	

#### **KF SERIES** - "WEATHERPROOF", FOR OUTDOOR INSTALLATION KF WITH JUNCTION TERMINAL

	KF 0606 B	<ul> <li>+ with copper branch terminal</li> <li>+ 6 mm<sup>2</sup></li> <li>+ 5-pole terminal with 2 clamping units per pole, screw connection</li> <li>+ with metric knockouts</li> <li>+ dimensions H x W x D: 130 x 130 x 77 mm</li> </ul>	
	KF 1006 B	<ul> <li>+ with copper branch terminal</li> <li>+ 10 mm<sup>2</sup></li> <li>+ 5-pole terminal with 2 clamping units per pole, screw connection</li> <li>+ with metric knockouts</li> <li>+ dimensions H x W x D: 130 x 180 x 77 mm</li> </ul>	In the second se
	KF 1010 B	<ul> <li>+ with copper branch terminal</li> <li>+ 10 mm<sup>2</sup></li> <li>+ 5-pole terminal with 2 clamping units per pole, screw connection</li> <li>+ with metric knockouts</li> <li>+ dimensions H x W x D: 130 x 180 x 77 mm</li> </ul>	
	KF 1610 B	<ul> <li>with copper branch terminal</li> <li>16 mm<sup>2</sup></li> <li>5-pole terminal with 2 clamping units per pole, screw connection</li> <li>with metric knockouts</li> <li>dimensions H x W x D: 155 x 210 x 92 mm</li> </ul>	
	KF 1616 B	<ul> <li>with copper branch terminal</li> <li>16 mm<sup>2</sup></li> <li>5-pole terminal with 2 clamping units per pole, screw connection</li> <li>with metric knockouts</li> <li>dimensions H x W x D: 155 x 210 x 92 mm</li> </ul>	
	KF 2525 B	<ul> <li>with copper branch terminal</li> <li>25 mm<sup>2</sup></li> <li>5-pole terminal with 2 clamping units per pole, screw connection</li> <li>with metric knockouts</li> <li>dimensions H x W x D: 205 x 255 x 112 mm</li> </ul>	69 🚯 🚯 🚵 🥽
	KF 3535 B	<ul> <li>with copper branch terminal</li> <li>35 mm<sup>2</sup></li> <li>5-pole terminal with 2 clamping units per pole, screw connection</li> <li>with metric knockouts</li> <li>dimensions H x W x D: 225 x 295 x 122 mm</li> </ul>	
HEERE	KF 5050 B	<ul> <li>with copper branch terminal</li> <li>50 mm<sup>2</sup></li> <li>5-pole terminal with 2 clamping units per pole, screw connection</li> <li>with metric knockouts</li> <li>dimensions H x W x D: 255 x 355 x 122 mm</li> </ul>	

5	KF 0200 G	+ without terminals	🌚 🗈 🖨 🚵 🥽
		+ 2.5 mm <sup>2</sup>	
		<ul> <li>+ with metric knockouts</li> <li>+ dimensions H x W x D: 93 x 93 x 62 mm</li> </ul>	
2 State			
2. 0	KF 0400 G	+ without terminals	6667 🔛 🗗 🚵 🕽
in the second se		+ 4 mm <sup>2</sup>	
10 q		+ with metric knockouts	
12 Car		+ dimensions H x W x D: 104 x 104 x 70 mm	
4 0	KF 0600 G	+ without terminals	(P) 💽 🗗 🚵 🥽
		+ 6 mm <sup>2</sup>	
0 0		+ with metric knockouts	
and the second second		+ dimensions H x W x D: 130 x 130 x 77 mm	
	KF 1000 G	+ without terminals	🦛 🗈 🕂 🚵 🥽
· · · · · ·		+ 10 mm <sup>2</sup>	
C C		+ with metric knockouts	
		+ dimensions H x W x D: 130 x 180 x 77 mm	
and the			
	KF 1600 G	+ without terminals	
		+ 16 mm <sup>2</sup>	ig 🕄 🔂 🖓 🚵 🥽
13 G		+ with metric knockouts	
		+ dimensions H x W x D: 155 x 210 x 92 mm	
	KF 2500 G	+ without terminals	
	KI 2300 G	+ 25 mm <sup>2</sup>	
e 61		+ with metric knockouts	
		+ dimensions H x W x D: 205 x 255 x 112 mm	
F	KF 3500 G	+ without terminals	🍪 🗈 🕁 🏠 🥽
		+ 35 mm <sup>2</sup>	
		+ with metric knockouts	
		+ dimensions H x W x D: 225 x 295 x 122 mm	
	KF 5000 G	+ without terminals	🏶 🕄 🕁 🏤 🚍
		+ 50 mm <sup>2</sup>	
4		+ with metric knockouts	
		+ dimensions H x W x D: 255 x 355 x 122 mm	

KF 0200 B	<ul> <li>+ without terminals</li> <li>+ 2.5 mm<sup>2</sup></li> <li>+ with metric knockouts</li> <li>+ dimensions H x W x D: 93 x 93 x 62 mm</li> </ul>	
KF 0400 B	<ul> <li>+ without terminals</li> <li>+ 4 mm<sup>2</sup></li> <li>+ with metric knockouts</li> <li>+ dimensions H x W x D: 104 x 104 x 70 mm</li> </ul>	
KF 0600 B	<ul> <li>+ without terminals</li> <li>+ 6 mm<sup>2</sup></li> <li>+ with metric knockouts</li> <li>+ dimensions H x W x D: 130 x 130 x 77 mm</li> </ul>	
KF 1000 B	<ul> <li>+ without terminals</li> <li>+ 10 mm<sup>2</sup></li> <li>+ with metric knockouts</li> <li>+ dimensions H x W x D: 130 x 180 x 77 mm</li> </ul>	
KF 1600 B	<ul> <li>+ without terminals</li> <li>+ 16 mm<sup>2</sup></li> <li>+ with metric knockouts</li> <li>+ dimensions H x W x D: 155 x 210 x 92 mm</li> </ul>	
KF 2500 B	<ul> <li>+ without terminals</li> <li>+ 25 mm<sup>2</sup></li> <li>+ with metric knockouts</li> <li>+ dimensions H x W x D: 205 x 255 x 112 mm</li> </ul>	
KF 3500 B	<ul> <li>+ without terminals</li> <li>+ 35 mm<sup>2</sup></li> <li>+ with metric knockouts</li> <li>+ dimensions H x W x D: 225 x 295 x 122 mm</li> </ul>	669 <table-cell> 🔂 🚠 📻</table-cell>
KF 5000 B	<ul> <li>without terminals</li> <li>50 mm<sup>2</sup></li> <li>with metric knockouts</li> <li>dimensions H x W x D: 255 x 355 x 122 mm</li> </ul>	

#### HEŃSEL

## **KF SERIES** FOR UNPROTECTED OUTDOOR INSTALLATION

## box walls without knockouts











#### System properties

- + Weatherproof: UV-resistant, rainproof, temperature-resistant, Impact-resistant, halogen-free and silicone-free
- + VDE tested, DNV GL Certificate No.: TAE00000EE
- + Cable entries can be drilled individually
- + Closes quickly by a quarter turn locked position well visible (open locked)
- + Degree of protection IP 66/ IP 67 / IP 69 with cable glands as accessoies, temporary submersion up to 1 meter, max. 15 minutes
- + cable entry through the bottom of the box
- + Material: PC-GFS polycarbonate
- + Burning behaviour: Glow wire test in accordance with IEC 60695-2-11: 960 °C, flame-retardant, self-extinguishing
- + Colour: grey RAL 7035 or black RAL9011



Please scan the QR code or see our website hensel-electric.de to get detailed information.

#### **KF SERIES** - "WEATHERPROOF", FOR OUTDOOR INSTALLATION KF WITHOUT KNOCKOUTS

KF 0200 H	<ul> <li>+ without terminals</li> <li>+ 2.5 mm<sup>2</sup></li> <li>+ box walls without knockouts</li> <li>+ dimensions H x W x D: 93 x 93 x 62 mm</li> </ul>	
KF 0400 H	<ul> <li>+ without terminals</li> <li>+ 4 mm<sup>2</sup></li> <li>+ box walls without knockouts</li> <li>+ dimensions H x W x D: 104 x 104 x 70 mm</li> </ul>	
KF 0600 H	<ul> <li>+ without terminals</li> <li>+ 6 mm<sup>2</sup></li> <li>+ box walls without knockouts</li> <li>+ dimensions H x W x D: 130 x 130 x 77 mm</li> </ul>	
KF 1000 H	<ul> <li>+ without terminals</li> <li>+ 10 mm<sup>2</sup></li> <li>+ box walls without knockouts</li> <li>+ dimensions H x W x D: 130 x 180 x 77 mm</li> </ul>	
KF 1600 H	<ul> <li>+ without terminals</li> <li>+ 16 mm<sup>2</sup></li> <li>+ box walls without knockouts</li> <li>+ dimensions H x W x D: 155 x 210 x 92 mm</li> </ul>	(1)
KF 2500 H	<ul> <li>without terminals</li> <li>25 mm<sup>2</sup></li> <li>box walls without knockouts</li> <li>dimensions H x W x D: 205 x 255 x 112 mm</li> </ul>	
KF 3500 H	<ul> <li>without terminals</li> <li>35 mm<sup>2</sup></li> <li>box walls without knockouts</li> <li>dimensions H x W x D: 225 x 295 x 122 mm</li> </ul>	
KF 5000 H	<ul> <li>+ without terminals</li> <li>+ 50 mm<sup>2</sup></li> <li>+ box walls without knockouts</li> <li>+ dimensions H x W x D: 255 x 355 x 122 mm</li> </ul>	

## HEŅSEL

+	<ul> <li>without terminals</li> <li>2.5 mm<sup>2</sup></li> <li>box walls without knockouts</li> <li>dimensions H x W x D: 93 x 93 x 62 mm</li> </ul>	
+	<ul> <li>without terminals</li> <li>4 mm<sup>2</sup></li> <li>box walls without knockouts</li> <li>dimensions H x W x D: 104 x 104 x 70 mm</li> </ul>	
+	<ul> <li>without terminals</li> <li>6 mm<sup>2</sup></li> <li>box walls without knockouts</li> <li>dimensions H x W x D: 130 x 130 x 77 mm</li> </ul>	🎲 😰 🗗 🏠 🥽
+	<ul> <li>without terminals</li> <li>10 mm<sup>2</sup></li> <li>box walls without knockouts</li> <li>dimensions H x W x D: 130 x 180 x 77 mm</li> </ul>	🎲 🕞
+	<ul> <li>without terminals</li> <li>16 mm<sup>2</sup></li> <li>box walls without knockouts</li> <li>dimensions H x W x D: 155 x 210 x 92 mm</li> </ul>	
+	<ul> <li>without terminals</li> <li>25 mm<sup>2</sup></li> <li>box walls without knockouts</li> <li>dimensions H x W x D: 205 x 255 x 112 mm</li> </ul>	🎲 💽 🔂 🚵 🚃
+	<ul> <li>without terminals</li> <li>35 mm<sup>2</sup></li> <li>box walls without knockouts</li> <li>dimensions H x W x D: 225 x 295 x 122 mm</li> </ul>	

## **WP SERIES** "WATERPROOF", ENCAPSULATING FOR EXTREME APPLICATIONS

e.g. for outdoor installation with risk of condensation formation and water penetration as well as for installation in the ground, without live load.



### HEŃSEL



#### **System properties**

- + By sealing cable junction boxes with a sealing compound the ingress of water and formation of condensation is completely prevented.
- + VDE tested
- The sealing compound can be easily removed for subsequent installation, the sealing compound can be pierced for testing purposes
- + Material: PC-GFS polycarbonate
- + Burning behaviour: Glow wire test in accordance with IEC 60695-2-11: 960 °C, flame-retardant, self-extinguishing
- + Colour: grey RAL 7035 or black RAL9011



Please scan the QR code or see our website hensel-electric.de to get detailed information.

#### Permanent waterproof connection -

Cable junction boxes for encapsulating in accordance with DIN VDE V 0606-22-100



# Which applications require waterproof connections?

- + Pump shafts
- + Ground-level installation ducts in outdoor areas
- + Flood areas close to rivers
- + Unprotected outdoor installations which are in close proximity to the ground

# Why is the IP degree of protection alone not sufficient?

- + All degrees of protection allow water ingress
- + The accumulation of condensation cannot always be prevented
- + Ventilation measures cannot be applied in all environments

#### The waterproof connection:

- + Sealing the cable junction boxes with a fast setting, permanently elastic sealing compound completely prevents the ingress of water and excludes forming of condensation.
- + The sealing compound features outstanding insulation properties. As the compound
  - is transparent, it is possible for visual inspections of the installation to be carried out at any time. The durable elastic material is self-sealing, therefore it is also easy for the electrical connections to be tested after they have been sealed.
- + The sealing compound can be easily removed for repairs, subsequent installations or changes to installations.
- + Another benefit: the sealed cable junction boxes also offer reliable protection against shock and vibration. The sealing compound does not, however, provide strain relief as it only adheres to material and does not stick together. Suitable cable entries must also be used here, e.g. Hensel AKM.







The sealing compound can be pierced for testing purposes

In case of re-installation or testing the sealing compound can be removed easily

The ingress of water and formation of condensation are completely prevented.

#### **ENYCASE** - CABLE JUNCTION BOXES WP SERIES, "WATERPROOF", FOR INSTALLATION UNDER WATER AND IN THE GROUND

	WP 0202 G	<ul> <li>+ with copper branch terminal</li> <li>+ 2.5 mm<sup>2</sup></li> </ul>	
and the los		+ 5-pole terminal with 2 clamping units per pole, screw connection	
		+ with metric knockouts	
1		+ dimensions H x W x D: 93 x 93 x 62 mm	
20	WP 0402 G	+ with copper branch terminal	
and the second s		+ 4 mm <sup>2</sup>	
and the		<ul> <li>+ 5-pole terminal with 2 clamping units per pole, screw connection</li> <li>+ with metric knockouts</li> </ul>	
		<ul> <li>+ dimensions H x W x D: 104 x 104 x 70 mm</li> </ul>	
· ·	WP 0404 G	<ul> <li>+ with copper branch terminal</li> <li>+ 4 mm<sup>2</sup></li> </ul>	······································
No. 1		<ul> <li>+ 4 mm<sup>2</sup></li> <li>+ 5-pole terminal with 2 clamping units per pole, screw connection</li> </ul>	
and the second s		+ with metric knockouts	
		+ dimensions H x W x D: 104 x 104 x 70 mm	
6	WP 0604 G	+ with copper branch terminal	
A manufacture (M. )		+ 6 mm <sup>2</sup>	
		+ 5-pole terminal with 2 clamping units per pole, screw connection	
		+ with metric knockouts	
4		+ dimensions H x W x D: 130 x 130 x 77 mm	
s •	WP 0606 G	+ with copper branch terminal	
Anna and an and a second		+ 6 mm <sup>2</sup>	
		<ul> <li>+ 5-pole terminal with 2 clamping units per pole, screw connection</li> <li>+ with metric knockouts</li> </ul>	
And the second s		<ul> <li>+ with metric knockouts</li> <li>+ dimensions H x W x D: 130 x 130 x 77 mm</li> </ul>	
1			
	WP 1006 G	+ with copper branch terminal	
and the second sec		<ul> <li>+ 10 mm<sup>2</sup></li> <li>+ 5-pole terminal with 2 clamping units per pole, screw connection</li> </ul>	
le el		<ul> <li>+ 5-pole terminal with 2 clamping units per pole, screw connection</li> <li>+ with metric knockouts</li> </ul>	
1 miles		+ dimensions H x W x D: 130 x 180 x 77 mm	
a ferrar	WP 1010 G	<ul> <li>+ with copper branch terminal</li> <li>+ 10 mm<sup>2</sup></li> </ul>	
T APT		<ul> <li>+ 5-pole terminal with 2 clamping units per pole, screw connection</li> </ul>	
		+ with metric knockouts	
		+ dimensions H x W x D: 130 x 180 x 77 mm	
the second secon			
	WP 0202 B	+ with copper branch terminal	
and the second se		+ 2.5 mm <sup>2</sup>	
		<ul> <li>+ 5-pole terminal with 2 clamping units per pole, screw connection</li> <li>+ with metric knockouts</li> </ul>	
		+ dimensions H x W x D: 93 x 93 x 62 mm	

## HEŅSEL

	WP 0402 B	<ul> <li>+ with copper branch terminal</li> <li>+ 4 mm<sup>2</sup></li> </ul>	
Barriel 1		<ul> <li>+ 5-pole terminal with 2 clamping units per pole, screw connection</li> </ul>	
		+ with metric knockouts	
		+ dimensions H x W x D: 104 x 104 x 70 mm	
	WP 0404 B	+ with copper branch terminal	
and the second s		+ 4 mm <sup>2</sup>	
		<ul> <li>+ 5-pole terminal with 2 clamping units per pole, screw connection</li> <li>+ with metric knockouts</li> </ul>	
Andrew			
* A.Y		+ dimensions H x W x D: 104 x 104 x 70 mm	
	WP 0604 B	+ with copper branch terminal	
		+ 6 mm <sup>2</sup>	
Same II .		+ 5-pole terminal with 2 clamping units per pole, screw connection	
		+ with metric knockouts	
and the second s		+ dimensions H x W x D: 130 x 130 x 77 mm	
	WP 0606 B	+ with copper branch terminal	
		+ 6 mm <sup>2</sup>	69 0.144
- Aller		+ 5-pole terminal with 2 clamping units per pole, screw connection	
		+ with metric knockouts	
		+ dimensions H x W x D: 130 x 130 x 77 mm	
	WP 1006 B	+ with copper branch terminal	
		+ 10 mm <sup>2</sup>	69 0 1141
0		+ 5-pole terminal with 2 clamping units per pole, screw connection	
X 91/		+ with metric knockouts	
		+ dimensions H x W x D: 130 x 180 x 77 mm	
	WP 1010 B	+ with copper branch terminal	
		+ 10 mm <sup>2</sup>	
		+ 5-pole terminal with 2 clamping units per pole, screw connection	
		+ with metric knockouts	
		+ dimensions H x W x D: 130 x 180 x 77 mm	
	GH 0350	+ Sealing compound refill bag	
		+ 350 ml	
	GH 0500	+ Sealing compound refill bag	
the set		+ 500 ml	
	GH 0850	+ Sealing compound refill bag	
the set		+ 850 ml	
	GH 1200	+ Sealing compound refill bag	
		+ 1200 ml	









# **KX SERIES** CABLE JUNCTION BOXES FOR USE IN POTENTIALLY EXPLOSIVE ATMOSPHERES

## suitable for Ex zone 2 and 22



# System properties

- + Ex marking for explosive gas atmospheres: II 3G Ex ec IIC T6 Gc
- + Ex marking for explosive dust atmospheres: II 3D Ex tc IIIC T85 Dc
- + With drill markings on the box walls for flexible positioning of the cable entries
- + Degree of protection IP 66, Ex cable glands available as an accessory
- + Suitable for areas with a high level of mechanical hazards
- + Can be closed quickly by a quarter turn locked position well visible
- + With high-position terminal or terminal blocks
- + Various conductor cross sections and types

- + Terminals with wire protection including for flexible conductors without ferrules
- + Various terminal positions
- + Material: Polycarbonate
- + Burning behaviour: Glow wire test according to IEC 60695-2-11: 750°C, flame retardant, self-extinguishing
- + Colour: black, similar to RAL 9011

HENSEL

# WHEN SAFETY IS CRITICAL.

For electrical installation in potentially explosive atmospheres, or hazardous areas for short, according to European **Directive 2014/34/EU (also known as "ATEX directive")** specially tested products are required. The electrical specialist must select suitable equipment taking the operational environment into account. It goes without saying that this equipment must meet the necessary quality requirements for explosion hazardous areas. At the same time, however, they should also be able to be used flexibly and be adaptable to the many challenges present on construction sites.



# REQUIREMENTS CAN CHANGE QUICKLY. THE SOLUTION: FLEXIBLE PRODUCTS FOR CONSTRUCTION SITES.


Thanks to modern terminal technology and variable cable entry, many requirements can be solved on site with just a few product variants of the KX Series cable junction boxes – flexible and safe.





# NEW EX CABLE JUNCTION BOXES AND CABLE GLANDS FOR EX ZONES 2 AND 22

## with many benefits for the electrical specialist





### Flexible cable entry

allows easy adaptation to new installation situations on site

- + Smooth walls can be custom-drilled for cable entries.
- + Drill markings for easy positioning of the drill.
- + Depending on the box size a maximum of 7 to 10 cable entries can be created.



# Flexible terminal technology

allows plenty of space for wiring

- Modern terminal technology with
   2 clamping units per pole also
   combines different conductor cross
   sections and conductor types in a
   single pole.
- + High-positioned terminal for more space for wiring, even when the maximum number of conductors are installed
- Variable positioning of the terminal in the housing according to the position of the cable entry.
- + Integrated wire protection and protection against loosening.









## Einfache Montage

with pluggable external brackets

- + Plug-in external brackets always included
- + Easy marking due to optimal accessibility
- + Slotted holes for perfect alignment

#### **ENYCASE** - CABLE JUNCTION BOXES KX SERIES, FOR HAZARDOUS AREAS


KX 020	<ul> <li>2 C + For hazardous areas, can be used in zone 2 and 22</li> <li>+ with copper branch terminal</li> <li>+ 2.5 mm<sup>2</sup></li> <li>+ 5-pole terminal with 2 clamping units per pole, screw connection</li> </ul>	
	+ dimensions H x W x D: $93 \times 93 \times 62$ mm	
KX 040	<ul> <li>4 C + For hazardous areas, can be used in zone 2 and 22</li> <li>+ with copper branch terminal</li> <li>+ 4 mm<sup>2</sup></li> <li>+ 5-pole terminal with 2 clamping units per pole, screw connection</li> </ul>	IP 66
and the second sec	+ dimensions H x W x D: $104 \times 104 \times 70$ mm	
KX 060		
KX 101		
	<ul> <li>with copper branch terminal</li> <li>10 mm<sup>2</sup></li> <li>5-pole terminal with 2 clamping units per pole, screw connection</li> <li>dimensions H x W x D: 130 x 180 x 77 mm</li> </ul>	66
RX 020	<ul> <li>3 T + For hazardous areas, can be used in zone 2 and 22</li> <li>+ with 3x terminal block WKM 2,5 / 15</li> <li>+ 2.5 mm<sup>2</sup></li> <li>+ 1-pole terminal with 2 clamping units per pole, Screw connection</li> <li>+ dimensions H x W x D: 93 x 93 x 62 mm</li> </ul>	
RX 020	<ul> <li>5 T + For hazardous areas, can be used in zone 2 and 22</li> <li>+ with 5x terminal block WKM 2,5 / 15</li> <li>+ 2.5 mm<sup>2</sup></li> <li>+ 1-pole terminal with 2 clamping units per pole, Screw connection</li> <li>+ dimensions H x W x D: 93 x 93 x 62 mm</li> </ul>	IP (66)
RX 020	<ul> <li>7 T + For hazardous areas, can be used in zone 2 and 22</li> <li>+ with 7x terminal block WKM 2,5 / 15</li> <li>+ 2.5 mm<sup>2</sup></li> <li>+ 1-pole terminal with 2 clamping units per pole, Screw connection</li> <li>+ dimensions H x W x D: 93 x 93 x 62 mm</li> </ul>	IP 66
RX 061	<ul> <li>O T + For hazardous areas, can be used in zone 2 and 22</li> <li>+ with 10x terminal block WT 4</li> <li>+ 6 mm<sup>2</sup></li> <li>+ 1-pole terminal with 2 clamping units per pole, Screw connection</li> <li>+ dimensions H x W x D: 130 x 130 x 77 mm</li> </ul>	P 66
RX 061	<ul> <li>4 T + For hazardous areas, can be used in zone 2 and 22</li> <li>+ with 14x terminal block WT 4</li> <li>+ 6 mm<sup>2</sup></li> <li>+ 1-pole terminal with 2 clamping units per pole, Screw connection</li> <li>+ dimensions H x W x D: 130 x 130 x 77 mm</li> </ul>	IP 66

## HEŅSEL


AXM 20	<ul> <li>For hazardous areas, can be used in zone 2 and 22</li> <li>cable glands</li> <li>for knockouts M20</li> </ul>	IP 66
AXM 25	<ul> <li>+ For hazardous areas, can be used in zone 2 and 22</li> <li>+ cable glands</li> <li>+ for knockouts M25</li> </ul>	
AXM 32	<ul> <li>For hazardous areas, can be used in zone 2 and 22</li> <li>cable glands</li> <li>for knockouts M32</li> </ul>	P66

# **FK SERIES** APPROVED FOR INTRINSIC FIRE RESISTANCE AND INSULATION INTEGRITY

## Cable entry via metric knockouts



HENSEL






#### System properties

- + Functional integrity up to E90 in accordance with DIN 4102 Section 12 in conjunction with function-retaining cables
- + Insulation integrity PH120 in accordance with BS EN 50200 in connection with insulation-preserving cables
- + Multi-level knockouts for cable glands in different sizes
- + Closes quickly by a quarter turn locked position well visible (open locked)
- + Material: polycarbonate with GFS
- + Burning behaviour: Glow wire test in accordance with IEC 60695-2-11: 960 °C, flame-retardant, self-extinguishing
- + Colour: orange, RAL 2003





Please scan the QR code or see our website hensel-electric.de to get detailed information.



## **FK SERIES** PLANNING PROCESS FOR INTRINSIC FIRE RESISTAN

## **1.** Requirements

#### + Country-specific requirements and national laws have to be observed!

+ The relevant local regulations of legislators, fire brigades or similar services, which are placed on the building and its use must be observed.

### 2. E30 / E60 / E90 PH120?

- + Are there any requirements for intrinsic fire resistance in electrical installations E30/E60/E90 or
- + Testing for insulation integrity PH120: BS EN 50200



# ICE AND INSULATION INTEGRITY

## **3. Selection of material**

# Selection should be carried out according to:

- intrinsic fire resistance E30 or E90 or insulation integrity
   e.g. PH120
- + cable junction or cable connection
- + installation procedure in buildings
- + type of cable installation
- + anchoring method on the building material
- + approval of materials according to certificatePrüfzeugnis

### 4. Manufacturer

# Country-specific requirements and national laws have to be observed!

# The selection of a cable manufacturer is carried out according to

- + type of cable installation
- + required cable junction or cable connection

## 5. Operating


# Country-specific requirements and national laws have to be observed!

Professional execution of the installation work

	FK 0402	<ul> <li>+ with terminals made from ceramic with resistance to high temperatures + 4 mm<sup>2</sup></li> <li>+ 5-pole terminal with 2 clamping units per pole, screw connection</li> </ul>
		<ul> <li>+ s-pole terminal with 2 clamping units per pole, screw connection</li> <li>+ with metric knockouts</li> </ul>
		+ dimensions H x W x D: 104 x 104 x 70 mm
	FK 0404	<ul> <li>+ with terminals made from ceramic with resistance to high temperatures</li> <li>+ 4 mm<sup>2</sup></li> </ul>
Please		+ 5-pole terminal with 2 clamping units per pole, screw connection
-440 📲 🖲		+ with metric knockouts
		+ dimensions H x W x D: 104 x 104 x 70 mm
(Pa)	FK 0604	<ul> <li>+ with terminals made from ceramic with resistance to high temperatures</li> <li>+ 6 mm<sup>2</sup></li> </ul>
Juin,		+ 5-pole terminal with 2 clamping units per pole, screw connection
-44		+ with metric knockouts
		+ dimensions H x W x D: 130 x 130 x 77 mm
Fa	FK 0606	<ul> <li>with terminals made from ceramic with resistance to high temperatures</li> <li>4 6 mm<sup>2</sup></li> </ul>
and a second		+ 5-pole terminal with 2 clamping units per pole, screw connection
-40		+ with metric knockouts
		+ dimensions H x W x D: 130 x 130 x 77 mm
	FK 1608	+ with terminals made from ceramic with resistance to high temperatures
R. Th		+ 16 mm <sup>2</sup>
and a start		<ul> <li>+ 9-pole terminal with 2 clamping units per pole, Screw connection</li> <li>+ with metric knockouts</li> </ul>
al		+ dimensions H x W x D: $155 \times 210 \times 92 \text{ mm}$
	FK 1606	+ with terminals made from ceramic with resistance to high temperatures 📳 🌐 🚥 🗗
R T		+ 16 mm <sup>2</sup>
to all 1		<ul> <li>+ 5-pole terminal with 2 clamping units per pole, screw connection</li> <li>+ with metric knockouts</li> </ul>
400000		+ with metric knockouts + dimensions H x W x D: $155 \times 210 \times 92 \text{ mm}$
-140 <b>46</b> 8		
	FK 1610	+ with terminals made from ceramic with resistance to high temperatures 📳 🌐 🗝 🗗
<b>Massiful</b>		+ 16 mm <sup>2</sup>
by d		+ 5-pole terminal with 2 clamping units per pole, screw connection
a green		+ with metric knockouts
7 7		L dimonsions H x W x D: 155 x 210 x 92 mm
-164-1 <b>4</b>		+ dimensions H x W x D: 155 x 210 x 92 mm
	FK 1616	<ul> <li>+ dimensions H x W x D: 155 x 210 x 92 mm</li> <li>+ with terminals made from ceramic with resistance to high temperatures (16) (10) (100) (1</li></ul>
	FK 1616	<ul> <li>+ with terminals made from ceramic with resistance to high temperatures</li> <li>+ 16 mm<sup>2</sup></li> </ul>
	FK 1616	<ul> <li>+ with terminals made from ceramic with resistance to high temperatures</li> <li>+ 16 mm<sup>2</sup></li> <li>+ 5-pole terminal with 2 clamping units per pole, screw connection</li> </ul>
	FK 1616	<ul> <li>+ with terminals made from ceramic with resistance to high temperatures</li> <li>+ 16 mm<sup>2</sup></li> <li>+ 5-pole terminal with 2 clamping units per pole, screw connection</li> <li>+ with metric knockouts</li> </ul>
	FK 1616	<ul> <li>+ with terminals made from ceramic with resistance to high temperatures</li> <li>+ 16 mm<sup>2</sup></li> <li>+ 5-pole terminal with 2 clamping units per pole, screw connection</li> </ul>

## **FK-SERIE** APPROVED FOR INTRINSIC FIRE RESISTANCE AND INSULATION INTEGRITY







#### **System properties**

- Intrinsic fire resistance in accordance with DIN 4102 Part 12 (German standard) in combination with function-retaining cables
- + Insulation integrity PH120 in accordance with BS EN 50200 in combination with insulation retaining cables
- + Protection against accidental contact is ensured by the enclosure
- + External brackets for fastening
- Cable junction box for tunnel application for large conductor cross-sections up to 50 mm<sup>2</sup>
- + Communication junction box E30 for the installation of connecting device for telecommunications
- + Material: sheet steel, powder-coated
- + Colour: orange, RAL 2003

	FK 6505	<ul> <li>with terminals made from ceramic with resistance to high temperatures</li> <li>50 mm<sup>2</sup></li> <li>5-pole terminal with 2 clamping units per pole, screw connection</li> <li>dimensions H x W x D: 276 x 515 x 138 mm</li> </ul>	
	FK 5000	+ dimensions H x W x D: 255 x 255 x 160 mm	IP 55 80 1
	FK 5110	<ul> <li>+ connecting device for telecommunications</li> <li>+ screwless for 10 pairs</li> </ul>	
	FK 5120	<ul><li>+ connecting device for telecommunications</li><li>+ screwless for 20 pairs</li></ul>	
ALLERALER CONTRACTOR	FK 5210	<ul> <li>+ connecting device for telecommunications</li> <li>+ screw-type connection for 10 pairs</li> </ul>	
33371	FK 5220	<ul> <li>+ connecting device for telecommunications</li> <li>+ screw-type connection for 20 pairs</li> </ul>	

AKMF 20	<ul><li>+ cable glands</li><li>+ for knockouts M20</li></ul>	66657 <b>(</b>
AKMF 25	<ul> <li>+ cable glands</li> <li>+ for knockouts M25</li> </ul>	66/67 <b>(3</b> )
AKMF 32	<ul><li>+ cable glands</li><li>+ for knockouts M32</li></ul>	6667 🔛
AKMF 40	<ul> <li>+ cable glands</li> <li>+ for knockouts M40</li> </ul>	66/67 <b>(5)</b>
EDKF 20	<ul><li>+ grommets</li><li>+ for knockouts M20</li></ul>	IP 65
EDKF 25	<ul><li>+ grommets</li><li>+ for knockouts M25</li></ul>	IP 65
EDKF 32	<ul><li>+ grommets</li><li>+ for knockouts M32</li></ul>	IP 65
EDKF 40	<ul><li>+ grommets</li><li>+ for knockouts M40</li></ul>	IP 65

HEŅSEL

## **DE SERIES** FOR NORMAL ENVIRONMENT AND PROTECTED OUTDOOR

## Cable entry via elastic membranes







#### **System properties**

- + VDE tested
- + Cable entry via elastic membranes
- + Box wall with three cable entries
- + Grommet supplied for sealing membranes in case of modificaions.
- + Cable entry through the bottom of the box
- Stainless steel cover screws with quick fastening metric thread.
   Reducing cover fixing time.
- + Material: polystyrene
- + Burning behaviour: glow wire test in accordance with IEC 60695-2-11: 750 °C, flame-retardant, self-extinguishing
- + Colour: grey, RAL 7035 or white RAL 9016



Please scan the QR code or see our website hensel-electric.de to get detailed information.

#### **DE SERIES** - WITH ELASTIC MEMBRANES DE WITH COPPER BRANCH TERMINAL

	DE 9325	<ul> <li>+ with copper branch terminal</li> <li>+ 2.5 mm<sup>2</sup></li> <li>+ 5-pole terminal with 1 clamping units per pole, Screw connection</li> <li>+ dimensions H x W x D: 88 x 88 x 50 mm</li> </ul>	<b>B C</b>
	DE 9345	<ul> <li>+ with copper branch terminal</li> <li>+ 4 mm<sup>2</sup></li> <li>+ 5-pole terminal with 1 clamping units per pole, Screw connection</li> <li>+ dimensions H x W x D: 98 x 98 x 55 mm</li> </ul>	5
· · · · · · · · · · · · · · · · · · ·	DE 9326	<ul> <li>with copper branch terminal</li> <li>2.5 mm<sup>2</sup></li> <li>5-pole terminal with 1 clamping units per pole, Screw connection</li> <li>dimensions H x W x D: 88 x 88 x 50 mm</li> </ul>	<b>B C</b>
	DE 9346	<ul> <li>+ with copper branch terminal</li> <li>+ 4 mm<sup>2</sup></li> <li>+ 5-pole terminal with 1 clamping units per pole, Screw connection</li> <li>+ dimensions H x W x D: 98 x 98 x 55 mm</li> </ul>	<b>B</b>
	DE 9320	<ul> <li>+ without terminals</li> <li>+ 2.5 mm<sup>2</sup></li> <li>+ dimensions H x W x D: 88 x 88 x 50 mm</li> </ul>	65
	DE 9340	<ul> <li>without terminals</li> <li>4 mm<sup>2</sup></li> <li>dimensions H x W x D: 98 x 98 x 55 mm</li> </ul>	<b>B C</b>
	DE 9321	<ul> <li>+ without terminals</li> <li>+ 2.5 mm<sup>2</sup></li> <li>+ dimensions H x W x D: 88 x 88 x 50 mm</li> </ul>	5
	DE 9341	<ul> <li>+ without terminals</li> <li>+ 4 mm<sup>2</sup></li> <li>+ dimensions H x W x D: 98 x 98 x 55 mm</li> </ul>	35

HENSEL

## **DP SERIES** FOR NORMAL ENVIRONMENT AND PROTECTED OUTDOOR

## for cable trunking and conduit installation Cable entry via removable grommets











#### System properties

- + Simply cut out cable trunking wall to the required width.
- + Cables can be inserted from the front
- + No threading of cables necessary!
- + Supplied accessory: removable grommets DPS 02 (IP 54)
- + The perfect installation solution for cable trunking
- + Stainless steel cover screws with quick fastening metric thread.
- + Material: polystyrene
- + Burning behaviour: glow wire test in accordance with IEC 60695-2-11: 750 °C, flame-retardant, self-extinguishing
- + Colour: grey, RAL 7035



Please scan the QR code or see our website hensel-electric.de to get detailed information.

#### ENYCASE - CABLE JUNCTION BOXES DP SERIES, FOR CABLE TRUNKING AND CONDUIT INSTALLATION

Н	Ε	Ń	S	Ε	Ľ
	_	• -	_	_	_

all maning	DP 9025	<ul> <li>+ with copper branch terminal</li> <li>+ without terminals</li> </ul>	54 BE
· (문) ·		<ul> <li>+ without terminals</li> <li>+ 2.5 mm<sup>2</sup></li> </ul>	
Star -		<ul> <li>+ 2.5 mm<sup>2</sup></li> <li>+ 5-pole terminal with 1 clamping units per pole, Screw connection</li> </ul>	
		<ul> <li>dimensions H x W x D: 88 x 88 x 49 mm</li> </ul>	
and the second	DP 9221	<ul> <li>+ with copper branch terminal</li> <li>+ 2.5 mm<sup>2</sup></li> </ul>	
		<ul> <li>+ 2.5 mm<sup>2</sup></li> <li>+ 5-pole terminal with 1 clamping units per pole, Screw connection</li> </ul>	
		<ul> <li>dimensions H x W x D: 119 x 139 x 49 mm</li> </ul>	
1	DP 9222	+ with copper branch terminal	F2 💦
画画		+ 2.5 mm <sup>2</sup>	
and feath a		+ 5-pole terminal with 1 clamping units per pole, Screw connection	
		+ dimensions H x W x D: 119 x 139 x 49 mm	
	DPC 9225	+ with FIXCONNECT <sup>®</sup> plug-in terminal	
and the first from the second s		+ without terminals	
and the second		+ 2.5 mm <sup>2</sup>	
		+ dimensions H x W x D: 119 x 139 x 49 mm	
	DP 9020	+ without terminals	
Tim.		+ 2.5 mm <sup>2</sup>	54
		+ dimensions H x W x D: 88 x 88 x 49 mm	
~~~			
	DP 9220	+ without terminals	F4 DE
		+ 2.5 mm <sup>2</sup>	
e peter		+ dimensions H x W x D: 119 x 139 x 49 mm	
000			
	DP 9026	+ 2.5 mm <sup>2</sup>	
(Internet)	01020	+ dimensions H x W x D: 88 x 88 x 49 mm	54
N			

# CABLE JUNCTION BOXES ACCESSORIES



#### **ENYCASE**° - ACCESSORIES

## HEŅSEL

DK TS 02         + DIN rail 15 mm           DIN rail 15 x 5.5 mm, 67 mm long           DK TS 04         + DIN rail 15 mm           DK TS 04         + DIN rail 15 mm           DIN rail 15 x 5.5 mm, 77 mm long	
DK TS 04 + DIN rail 15 mm	
A A DIN rail 15 x 5.5 mm, 77 mm long	
DK TS 01 + DIN rail 35 mm	
+ DIN rail 35 x 7.5 mm, 71 mm long	
R R	
DK TS 06 + DIN rail 35 mm	
+ DIN rail 35 x 7.5 mm, 97 mm long	
R R	
DK TS 10 + DIN rail 35 mm	
+ DIN rail 35 x 7.5 mm, 147 mm long	
DK TS 16 + DIN rail 35 mm	
+ DIN rail 35 x 7.5 mm, 175 mm long	
٩ ٩	
DK TS 16 Q + DIN rail 35 mm	
+ DIN rail 35 x 7.5 mm, 120 mm long	
a a	
DK TS 25 + DIN rail 35 mm	
DK TS 25 + DIN rail 35 mm + DIN rail 35 x 7.5 mm, 218 mm long	
DK TS 25 + DIN rail 35 mm + DIN rail 35 x 7.5 mm, 218 mm long	
DK TS 25         + DIN rail 35 mm           + DIN rail 35 x 7.5 mm, 218 mm long           DK TS 25 Q         + DIN rail 35 mm	
DK TS 25         + DIN rail 35 mm           + DIN rail 35 x 7.5 mm, 218 mm long           DK TS 25 Q         + DIN rail 35 mm           + DIN rail 35 x 7.5 mm, 168 mm long	
DK TS 25         + DIN rail 35 mm           DIN rail 35 x 7.5 mm, 218 mm long           DK TS 25 Q         + DIN rail 35 mm           DK TS 25 Q         + DIN rail 35 mm           DIN rail 35 x 7.5 mm, 168 mm long	
DK TS 25         + DIN rail 35 mm           + DIN rail 35 x 7.5 mm, 218 mm long           DK TS 25 Q         + DIN rail 35 mm           DK TS 25 Q         + DIN rail 35 mm           + DIN rail 35 x 7.5 mm, 168 mm long           DK TS 35         + DIN rail 35 mm	
DK TS 25       + DIN rail 35 mm         + DIN rail 35 x 7.5 mm, 218 mm long         DK TS 25 Q       + DIN rail 35 mm         DK TS 25 Q       + DIN rail 35 mm         + DIN rail 35 x 7.5 mm, 168 mm long         DK TS 35       + DIN rail 35 mm         + DIN rail 35 x 15 mm, 256 mm long         DK TS 35 Q       + DIN rail 35 mm         + DIN rail 35 x 15 mm, 256 mm long         DK TS 35 Q       + DIN rail 35 mm         + DIN rail 35 mm         + DIN rail 35 x 15 mm, 186 mm long	
DK TS 25       + DIN rail 35 mm         + DIN rail 35 x 7.5 mm, 218 mm long         DK TS 25 Q       + DIN rail 35 mm         + DIN rail 35 x 7.5 mm, 168 mm long         DK TS 35       + DIN rail 35 mm         + DIN rail 35 x 15 mm, 256 mm long         DK TS 35 Q       + DIN rail 35 mm         + DIN rail 35 x 15 mm, 256 mm long         DK TS 35 Q       + DIN rail 35 mm         + DIN rail 35 x 15 mm, 186 mm long	
DK TS 25       + DIN rail 35 mm         + DIN rail 35 x 7.5 mm, 218 mm long         DK TS 25 Q       + DIN rail 35 mm         + DIN rail 35 x 7.5 mm, 168 mm long         • DK TS 35       + DIN rail 35 mm         • DIN rail 35 x 15 mm, 256 mm long         • DK TS 35 Q       + DIN rail 35 mm         • DIN rail 35 x 15 mm, 256 mm long         • DIN rail 35 x 15 mm, 186 mm long         • DK TS 35 Q       + DIN rail 35 mm         • DIN rail 35 x 15 mm, 186 mm long         • DK TS 50       + DIN rail 35 mm	
DK TS 25       + DIN rail 35 mm         + DIN rail 35 x 7.5 mm, 218 mm long         DK TS 25 Q       + DIN rail 35 mm         + DIN rail 35 x 7.5 mm, 168 mm long         M       - DK TS 35         DK TS 35       + DIN rail 35 mm         + DIN rail 35 x 7.5 mm, 168 mm long         M       - DIN rail 35 mm         + DIN rail 35 x 15 mm, 256 mm long         DK TS 35 Q       + DIN rail 35 mm         + DIN rail 35 x 15 mm, 186 mm long         M       - DIN rail 35 mm         + DIN rail 35 x 15 mm, 186 mm long         M       - DIN rail 35 x 15 mm, 186 mm long	
DK TS 25       + DIN rail 35 mm         + DIN rail 35 x 7.5 mm, 218 mm long         DK TS 25 Q       + DIN rail 35 mm         + DIN rail 35 x 7.5 mm, 168 mm long         • DK TS 35       + DIN rail 35 mm         • DIN rail 35 x 15 mm, 256 mm long         • DK TS 35 Q       + DIN rail 35 mm         • DIN rail 35 x 15 mm, 256 mm long         • DIN rail 35 x 15 mm, 186 mm long         • DK TS 35 Q       + DIN rail 35 mm         • DIN rail 35 x 15 mm, 186 mm long         • DK TS 50       + DIN rail 35 mm	

#### **ENYCASE**° - ACCESSORIES

	DK KL 02	<ul> <li>+ 5-pole terminal with 2 clamping units per pole, screw connection</li> <li>+ copper branch terminal</li> </ul>
The state	DK KH 02	+ Support for terminals
	DK KL 04	<ul> <li>+ 5-pole terminal with 2 clamping units per pole, screw connection</li> <li>+ copper branch terminal</li> </ul>
5	DK KH 04	+ Support for terminals
	DK KL 06	<ul> <li>+ 5-pole terminal with 2 clamping units per pole, screw connection</li> <li>+ copper branch terminal</li> </ul>
	DK KH 06	+ Support for terminals
	DK KS 10	<ul> <li>+ 5-pole terminal with 2 clamping units per pole, screw connection</li> <li>+ copper branch terminal</li> </ul>
	DK KS 16	<ul> <li>+ 5-pole terminal with 2 clamping units per pole, screw connection</li> <li>+ copper branch terminal</li> </ul>
	DK KS 25	<ul> <li>5-pole terminal with 2 clamping units per pole, screw connection</li> <li>copper branch terminal</li> </ul>
	DK KS 35	<ul> <li>+ 5-pole terminal with 2 clamping units per pole, screw connection</li> <li>+ copper branch terminal</li> </ul>
	DK KS 50	<ul> <li>+ 5-pole terminal with 2 clamping units per pole, screw connection</li> <li>+ copper branch terminal</li> </ul>
	DKL 04	<ul> <li>+ 5-pole terminal with 1 clamping units per pole, Screw connection</li> <li>+ copper branch terminal</li> </ul>

## HEŅSEL

DK MB 1	+ pipe and pole mounting set	
DK MB 2	+ pipe and pole mounting set	
DK MB 3	+ pipe and pole mounting set	
LDM 25 G	<ul><li>+ grommets</li><li>+ for knockouts M25</li></ul>	IP 66/67
LDM 25 B	<ul><li>+ grommets</li><li>+ for knockouts M25</li></ul>	IP 66/67
LDM 32 G	<ul><li>+ grommets</li><li>+ for knockouts M32</li></ul>	IP 66/67
LDM 32 B	<ul><li>+ grommets</li><li>+ for knockouts M32</li></ul>	IP 66/67

60 60 60 60 60 60 60 60 60 60 60 60 60 6	KHR 01	<ul> <li>+ cable retention system</li> <li>+ set with 10 x 6 retaining rings</li> <li>+ for cable diameter 6.5 - 14 mm</li> </ul>
000 000 000	KHR 02	<ul> <li>+ cable retention system</li> <li>+ set with 10 x 6 retaining rings</li> <li>+ for cable diameter 10 - 16 mm</li> </ul>
	DK BZ 5	<ul> <li>+ labelling material</li> <li>+ set with 5 pieces</li> </ul>
1 4 4 4 4 4 7 4 7 4	DK BZ 10	<ul><li>+ fixing screw</li><li>+ set with 10 pieces</li></ul>
	DK BS 5	<ul> <li>+ Labelling material</li> <li>+ Set with 5 pieces</li> </ul>
C C C C C C C C C C C C C C C C C C C	PLS 06	<ul> <li>+ sealing device</li> <li>+ without sealing wire and without seal</li> </ul>
HARD REAL PROPERTY AND REAL PR	PLS 50	<ul> <li>+ sealing device</li> <li>+ without sealing wire and without seal</li> </ul>
	EKA 20	+ removable trunking adapter
	ERA 20	<ul> <li>removable conduit adapter</li> <li>for knockouts M20</li> </ul>
	DPS 02	+ removable grommet
	DK AL 2	<ul> <li>+ external fixing</li> <li>+ set with 2 pieces</li> </ul>
	DK ZE 10	<ul> <li>+ strain relief</li> <li>+ set with 10 pieces</li> </ul>

## HENSEL

	Mi AL 40	+ external brackets
		+ set with 4 pieces
	Mi MB 2	+ pipe and pole mounting set
0.000	Mi FM 40	+ flange
20000		+ 2 x M25, M32, 5 x M32, M40
1999		+ suitable for box wall: 300 mm
C C K C C	Mi FM 50	+ flange
2000		+ 2 x M20, 4 x M32, M40, M50
		+ suitable for box wall: 300 mm
7 3 - 7	Mi FM 60	+ flange
		+ 3 x M40, M50, M63,
2000		+ suitable for box wall: 300 mm
The second	Mi FM 63	+ flange
LOOG)		+ 3 x M40, M50, M63,
		+ suitable for box wall: 300 mm
3	Mi FP 70	+ Flange
		+ elastic membranes: 1 x 32 mm - 70 mm
~ ~ ~ ~ ~ ~ ~ ~ ~ ~ ~ ~ ~ ~ ~ ~ ~ ~ ~		+ suitable for box wall: 300 mm
	Mi FP 72	+ flange
2.3		+ elastic membranes: 2 x 30 mm - 72 mm,
2000		+ suitable for box wall: 300 mm
	Mi FP 82	+ flange
5 6 m		+ insert: 2 x 30 mm - 72 mm
00000 C		+ suitable for box wall: 300 mm
	Mi ZE 62	+ strain relief
		+ for 2 cables with max. 60 mm external diameter
		+ to be used only in connection with Mi FP 82
	Mi SA 2	+ dust protection cover
	KST 82	+ stepped grommets

## CABLE ENTRY – THE RIGHT CABLE GLAND FOR EVERY BOX


# Use the high-quality cable glands from HENSEL and you can rely on tested system solutions

- + Large selection of cable glands and screw fittings
- + egree of protection tests from IP 31 IP 69
- + Hexagon nut and necessary sealing rings always included
- + Available in grey, black and orange

# TESTED IN THE SYSTEM AND READY FOR IMMEDIATE USE!













## POLE MOUNTING MADE EASY

Professional assembly solutions for housing installation on round poles

## MORE ACCESSORIES



hensel-electric.de


# Pole mounting solutions for simple, secure and flexible installation

- + For mounting installation housings on round poles via profile clamps
- + Profile clamps and fixing screws included
- + Clamping range 60 to 150 mm
- + Easy assembly: Mounting holes with pre-cut M4 threads
- + Weatherproof thanks to stainless steel V2A
- + Available for cable junction boxes, KV small-type distribution boards and Mi distributors

# ENYEXPERT – More knowledge in your hand

Always be up-to-date on the go. In addition to useful information, the HENSEL app offers simple and practical tools to make your everyday work easier.

- + Data slide / Data disc Calculation of conductor cross section and length
- + Cable gland finder Find the suitable cable entry for your cable
- + HENSEL expert Quickly find your nearest HENSEL expert



## AVAILABLE FOR ANDROID AND IOS (FREE OF CHARGE)



i

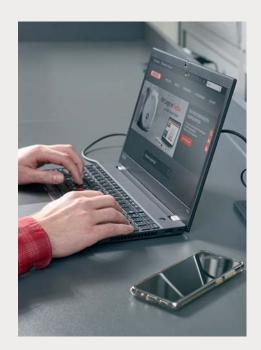
ANDROID Scan QR-Code



**IOS** Scan QR-Code

# SERVICE@HENSEL – DIGITAL, ANALOGUE AND ON SITE

In addition to the ENYEXPERT app, HENSEL offers other useful and innovative tools that significantly facilitate the everyday work in the electrical trade:





+	MY HENSEL-BOX Your Logo on the HENSEL-box Use the HENSEL-box as a business card for your installation services	Please contact your HENSEL expert: hensel-electric.de
+	ENYGUIDE The 3D Configurator for Mi- and ENYSTAR distribution boards Whether as a 2D drawing or as a three-dimensional image – The intuitive 3D planning tool ENYGUIDE supports electrical specialists in the planning, pro- ject planning and ordering of HENSEL ENYSTAR and Mi Distribution boards.	More: enyguide.de
+	CALCULATION TOOL for the verification of the permissible temperature rise The online tool for quickly and easily determining the power loss.	
+	<b>PORTAL 61439</b> The platform with all information about design and assembly according to IEC 61439 / EN 61439.	

# FOR A SAFE ELECTRIC FUTURE.

1

-



HENSE



#### Gustav Hensel GmbH & Co. KG

Gustav-Hensel-Str. 6 57368 Lennestadt +49 2723 609-0 info@hensel-electric.de

hensel-electric.de

